UNITED STATES SECURITIES AND EXCHANGE COMMISSION

Washington, D.C. 20549

FORM 8-K

CURRENT REPORT Pursuant to Section 13 OR 15(d) of The Securities Exchange Act of 1934

June 2, 2021

Date of Report (date of earliest event reported)

XPEL, INC.

(Exact name of registrant as specified in its charter)

001-38858	20-1117381	
mmission File Number)	(I.R.S. Employer Identification No.)	
	78216	
xas		
ces)	(Zip Code)	
number, including area	code: (210) 678-3700	
former address, if changed	d since last report.)	
_	simultaneously satisfy the filing obligation of ction A.2. below):	
25 under the Securities A	act (17 CFR 230.425)	
under the Exchange Act	(17 CFR 240.14a-12)	
ant to Rule 14d-2(b) unde	er the Exchange Act (17 CFR 240.14d-2(b))	
ant to Rule 13e-4(c) unde	er the Exchange Act (17 CFR 240.13e-4(c))	
of the Act:		
Trading Symbol(s)	Name of each exchange on which registered	
XPEL	The Nasdaq Stock Market LLC	
	xas ces) e number, including area of former address, if changed 8-K filing is intended to s isions (see General Instru 125 under the Securities A under the Exchange Act ant to Rule 14d-2(b) under to Rule 13e-4(c) under of the Act: Trading Symbol(s)	

Indicate by check mark whether the registrant is an emerging growth company as defined in Rule 405 of the Securities Act of 1933 (§230.405 of this chapter) or Rule 12b-2 of the Securities Exchange Act of 1934 (§240.12b-2 of this chapter).

Emerging growth company

If an emerging growth company, indicate by check mark if the registrant has elected not to use the extended transition period for complying with any new or revised financial accounting standards provided pursuant to Section 13(a) of the Exchange Act.

Item 7.01 Regulation FD Disclosure

XPEL, Inc. intends to use the materials attached to this report as Exhibit 99.1 in upcoming investor presentations. The furnishing of these materials is not intended to constitute a representation that such furnishing is required by Regulation FD or other securities laws, or that the presentation materials include material investor information that is not otherwise publicly available. In addition, XPEL does not assume any obligation to update such information in the future.

The information in this Report (including Exhibit 99.1) is furnished pursuant to Item 7.01 and shall not be deemed "filed" for purposes of Section 18 of the Securities Exchange Act of 1934, as amended, or otherwise subject to the liabilities of the Section. The information in this Report will not be deemed an admission as to the materiality of any information required to be disclosed solely to satisfy the requirements of Regulation FD.

Item 9.01. Financial Statements and Exhibits

(d) Exhibits

The following exhibit is to be filed as part of this Form 8-K:

EXHIBIT NO. IDENTIFICATION OF EXHIBIT

99.1

June 2021 XPEL Investor Presentation

SIGNATURES

Pursuant to the requirements of the Securities Exchange Act of 1934, the Registrant has duly caused this report to be signed on its behalf by the undersigned hereunto duly authorized.

XPEL, Inc.

Dated: June 3, 2021 By: /s/ Barry R. Wood

Barry R. Wood

Senior Vice President and Chief Financial Officer

INVESTOR PRESENTATION



JUNE 2021



FORWARD LOOKING STATEMENT

This Presentation contains certain forward-looking statements in respect of various matters including upcoming events that involve known and unknown risks and uncertainties that are beyond the control of Management. Those risks and uncertainties include, among other things, risks related to: share prices, liquidity, credit worthiness, currency, insurance, dilution, ability to access capital markets, interest rates, dependence on key personnel and environmental matters. Management believes that the expectations reflected in forward-looking statements are based upon reasonable assumptions and information currently available; however, Management can give no assurance that actual results will be consistent with these forward-looking statements. Factors and assumptions that were applied in drawing conclusions and could cause actual results, performance, or achievements to differ materially from those expressed or implied by forward-looking statements, include, but are not limited to, general economic conditions, competition, availability of manufacturing supply or quality, availability and quality of raw materials, the Company's ability to maintain key employees and other factors identified in the "Risk Factors" section of the Company's Management's Discussion and Analysis (MD&A) available at www.xpel.com/relations.



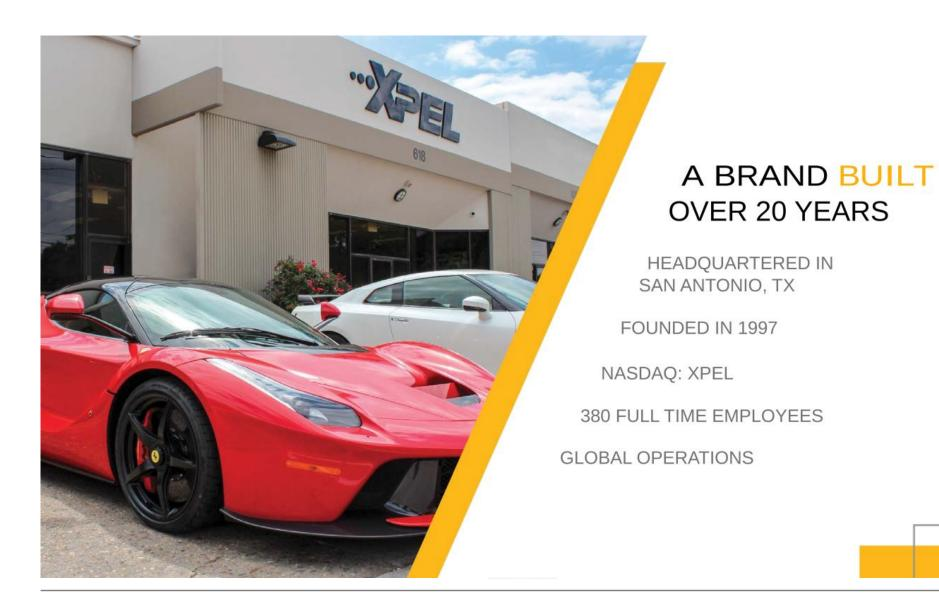


THE LEADER IN PROTECTIVE FILMS

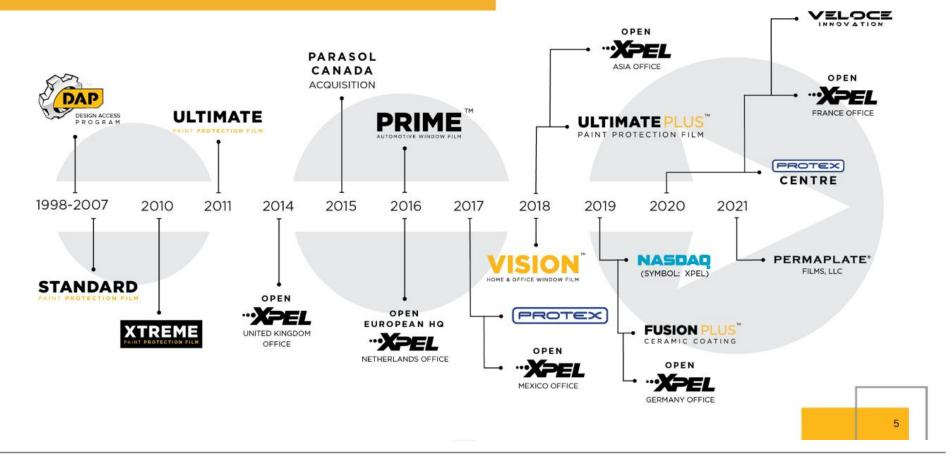
AUTOMOTIVE PAINT PROTECTION FILMS

AUTOMOTIVE WINDOW TINT

HOME & OFFICE WINDOW FILMS



HISTORY THAT CONTINUES TO SET THE STANDARDS





KEY INVESTMENTS HIGHLIGHTS

Strong Recognition as Premium Brand

Significant Domestic and International Market Opportunity

Robust Growth, Profitability and Strong Balance Sheet

High Insider Ownership Creates Firm Alignment with Shareholders

Results Driven Management Team With Proven Track Record

COMPLETE PROTECTION

ULTIMATE PLUS™ PAINT PROTECTION FILM







BUMPER



A-PILLARS & ROOFLINE



HOOD



DOORSILLS



HEADLIGHTS & FOG LIGHTS



DOOR CUPS & DOOR EDGES



FENDER



ROCKER PANELS & REAR WHEEL IMPACT AREA



MIRRORS



LUGGAGE STRIP



ULTIMATE PLUS™ PAINT PROTECTION FILM

Invisible, Cut-To-Fit Protection Film

Protects from Rock Chips, Bug Acids, and Road Debris Damage

Professionally Installed New-Car Product

AUTOMOTIVE PRODUCTS





Film for Heat Rejection, Security and Appearance

4 Core Lines of Film, Something For Everyone

High-End Products for Margin, Differentiation





Hydrophobic Coating Applied to PPF and Painted Surfaces

Allows for Easy Finished Maintenance and Cleaning

Opportunity for More Revenue Per Car

END CUSTOMER PPF ECONOMICS

COVERAGE - FULL CAR



Covers entire car.

\$4000-\$6000

COVERAGE - FULL FRONT



Covers entire painted front bumper, hood, fenders, headlights, and backs of painted mirrors.

\$1800-\$2500

COVERAGE - PARTIAL HOOD



Covers 6" - 12" of leading of hood.

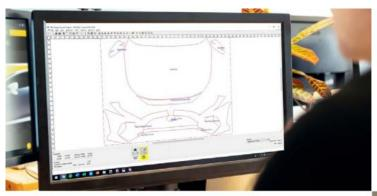
\$100-200

FACTORS INFLUENCING PRICING

Coverage

Retail vs Wholesale

Regional Variation





Cloud-Based Application Updated Daily with 80,000 Vehicle Applications

Pre-Cut Film Prevents Cutting on Car

Reduces Installation Time, Material Waste

THE XPEL DIFFERENCE







Essential to New Customer Success and Industry Growth

Corporate Training Facilities in 5 Countries

PPF, Automotive Window Tint, Architectural Window Films, Ceramic Coating



Extensive On and Off-line Marketing and Lead Generation

Sponsorships, Events and Influencer Campaigns

Positions XPEL as the Premium Brand



Solar Control and Security for Commercial and Residential Applications

Distinct Customer Set, But Similar Profile to Automotive

Large Addressable New Market

RX TM

Antimicrobial Surface Protection

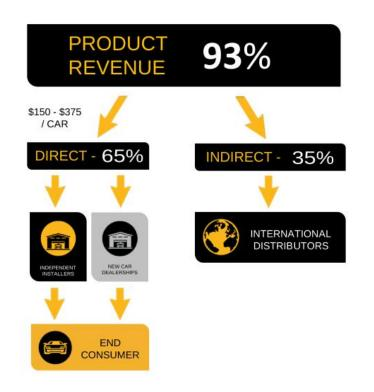
Screens, Electronics, Consumer Surfaces

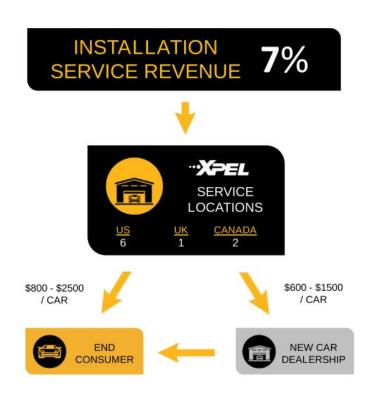
Primarily B2B Sale and Available to Current Customers Non-Automotive Uses

Electronics, Stainless Steel, Solid Surface Countertops and More

Constantly Evaluating New Applications to Elevate Support

XPEL REVENUE ECOSYSTEM







STRATEGIC INITIATIVES



CONTINUE GLOBAL EXPANSION

Operations in 9 Countries

Build Out Sales Team In Under-penetrated Geographies

DRIVE GLOBAL BRAND AWARENESS

High Visibility At Premium Events


Advertising Placement In Media Consumed By Car Enthusiasts

EXPAND NON-AUTOMOTIVE PRODUCT PORTFOLIO

Find Opportunities That Leverage The Channel and Brand Find Opportunities That Leverage Existing Products & Technology

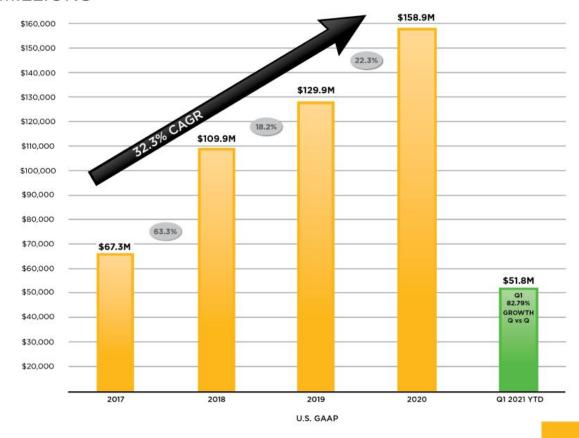
CHANNEL EXPANSION VIA ACQUISITION


Acquire Select Installation Facilities in Key Markets Acquire International Partners for Global Reach



REVENUE TREND

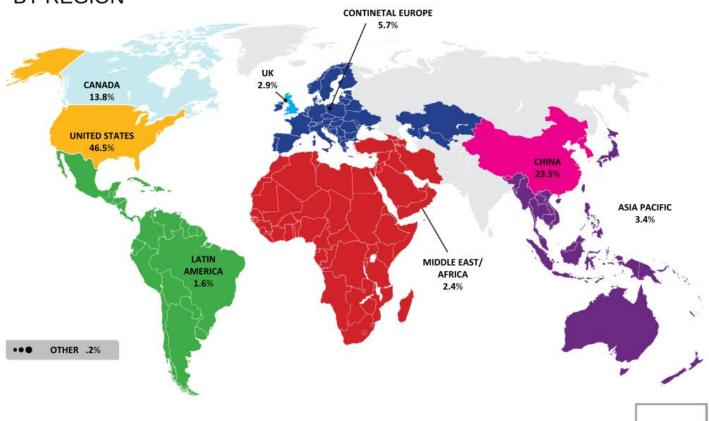
IN MILLIONS






2021 YTD SALES MIX

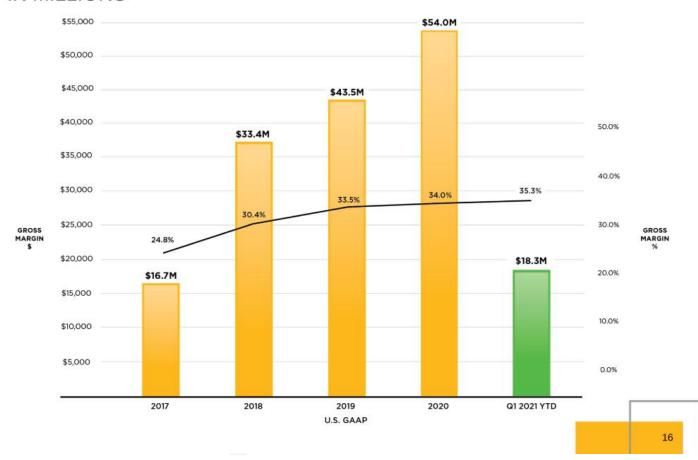







GROSS MARGIN TREND

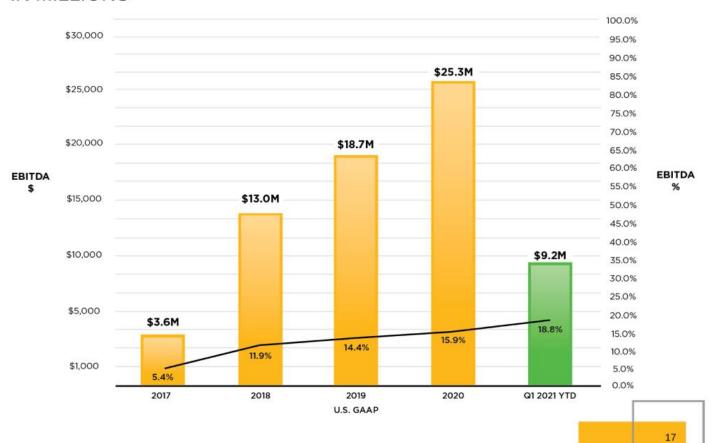
IN MILLIONS





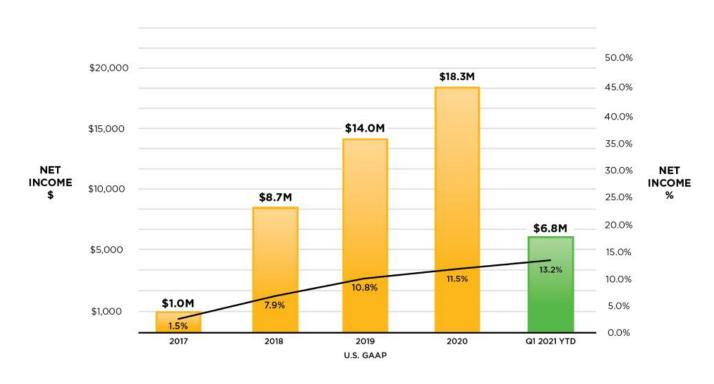
EBITDA PROFILE

IN MILLIONS





NET INCOME TREND IN MILLIONS





STRONG FINANCIAL POSITION

U.S. GAAP - IN MILLIONS

	2019	2020	2021
CASH • CASH EQUIVALENTS	\$11.5M	\$29.0M	\$35.6M
NET WORKING CAPITAL	\$24.5M	\$41.6M	\$46.4M
ACOUNTS RECEIVABLE	\$7.2M	\$9.9M	\$9.5M
TOTAL INVENTORY	\$15.1M	\$22.4M	\$24.9M
TOTAL ASSETS	\$51.6M	\$83.8M	\$95.3M
TOTAL DEBT (EXCLUDES LEASE OBLIGATIONS)	\$0.8M	\$6.1M	\$5.4M
CASH FLOW FROM OPS (Q1 YTD)	\$11.0M	\$18.5M	\$8.9M



PermaPlate Films LLC Acquisition

- Distributor and installer of automotive window films
 - Supplies mid-range dealerships engaged in high-volume film installation across the US
 - Extends dealership reach beyond luxury and enthusiast segment

Rationale

- Window Tint is a product with deeper existing integration into the new-car space
- By itself, it is ripe for consolidation at the mid-range level
- Relationships are critical for driving additional attachment at these dealerships, including PPF and FUSION PLUS

Deal Terms

- \$30 million Purchase Price
- All cash

Financials

- ~\$25M in Annual Revenue
- EBITDA after integration and with synergies of \$6M beginning Q4 2021 on a run-rate basis
- Approximately \$.05M in acquisition/integration related charges in 2021



MACRO GROWTH OPPORTUNITIES

Rock Chips Are Top Consumer Complaint

Paint Protection Film Low Penetration to New Cars Sold

Fragmented Market Provides Opportunity Ripe for Consolidation


Dealerships Need Tangible, Profitable Products

Equivalent Opportunities Domestically & Internationally

··XPEL



APPENDIX



NON - GAPP MEASURES EBITDA RECONCILIATION

U.S. GAA - IN MILLIONS

	YEAR ENDED		THREE MON	THREE MONTHS ENDED	
	Dec 31, 2020	Dec 31, 2019	MAR 31, 2021	Mar 31, 2020	
NET INCOME	\$18,281,691	\$13,995,072	\$6,847,059	\$1,611,354	
INTEREST	\$249,480	\$96,646	\$52,719	\$30,558	
TAXES	\$4,522,668	\$2,955,356	\$1,611,720	\$426,379	
DEPRECIATION	\$1,274,095	\$915,918	\$383,090	\$270,317	
AMORTIZATION	\$955,937	\$781,105	\$262,606	\$233,896	
EBITDA	\$25,283,871	\$18,744,097	\$9,157,194	\$2,572,504	



San Antonio, TX. USA +1210-678-3700. XPEL.COM

COMPLETE PROTECTION, UNSEEN